

DL-PSU8 Quick Install Guide



This guide is for quick installation only.

For complete owners manual go to www.libav.com or use a QR reader to access the manual via QR code below.



Scan QR Code with your Smart-phone or Tablet



Product Overview

The DL-PSU8 is an integrated switching power supply designed for converting AC into DC power. It provides 2 AC input channels and 8 DC output channels. Input voltage is 100~240VAC, output voltage is selectable per output channel; 5/12/18/24/48V DC. The max power consumption of a single DC channel is 12W when using the 5VDC setting and 15W when using the 12/18/24/48VDC settings. Voltage for each output channel can be adjusted and switched on/off via the front panel buttons, RS232 / IP commands or using the built in web GUI.

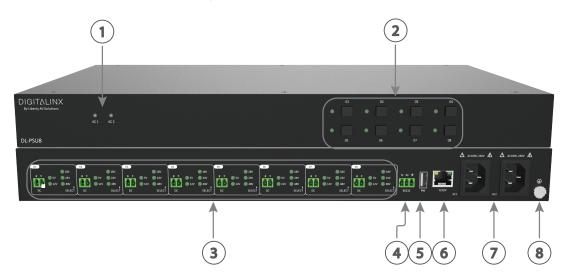
The DL-PSU8 can replace bulky power AC/DC power adapters and power strips with a universal power solution for DC powered AV, networking, security and IOT devices located in a rack system.

Package Contents

- DL-PSU8 8 Port DC Power Hub
- (1) Quick Install Guide
- (8) DC Power Cables (2-pin Terminal Block to DC)
- (1) RS232 Cable (DB9 to 3-pin Terminal Block)
- (2 each) US, UK, EU and AU Power Adapters
- (2) Rack Mounting Brackets
- (4) Plastic Cushions



Front / Back Panel View



- 1. AC1 AC2 Input AC Source Indicators
 - When GREEN; AC input is powered on with normal output
 - When RED; AC input is not powered
 - When ORANGE- Input voltage is too low or too high
- 2. 01-08 (Front) Output Selection Buttons; Press once to activate / deactivate output selections, long press for 3 seconds to activate / deactivate and lock the output selection
- 3. 01-08 (Back) DC Output Channels / Voltage Selector
 - DC: 2 pin DC Phoenix power connector
 - SELECT: Press switch to toggle output voltage selection
 - 5/12/18/24/48V: Voltage selection LEDs
 - * When Solid; Corresponding voltage is selected for channel and working normally
 - * When Blinking Slowly; The channel is closed
 - * When Blinking Fast; Channel is short circuiting or over voltage
- 4. RS232-3 pin Phoenix connector for RS232 system control
- 5. FW- USB A firmware update port
- 6. TCP/IP RJ45 connector for Ethernet / GUI system control
- 7. AC1 AC2 2 AC input channels. Input voltage is AC100~240V.
- 8. Ground Pin Ground device to earth

Voltage, Power, Current Per Output

VOLTAGE	POWER (WATTS MAX)	MAX CURRENT PER OUTPUT
5V DC	12W	2.4A
12V DC	15W	1.25A
18V DC	15W	.83333A
24V DC	15W	.625A
48V DC	15W	.3125A



WARNING: DO NOT EXCEED MAXIMUM RATINGS



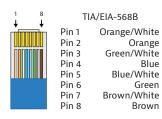




Cabling Wiring Requirements

Ethernet Control

The DL-PSU8 may be controlled via Ethernet using web browser for web server control or by using telnet commands using port 4001. See owners manual online at www.libav.com for complete API.



The TCP/IP port requires a standard straight-through Category 5 or greater cable with the TIA/EIA-568B crimp pattern for optimal operation.

The default settings for the TCP/IP port are: IP address: 192.168.0.178

Connect the Ethernet cable between the matrix and a router with a straight-through cable or between the matrix and a PC computer with a crossover cable. To connect to the web server built into the DL-PSU8 type the default IP address of the switcher into a browser on the PC. Be sure the PC is in the same Network ID of the DL-PSU8 , ie 192.168.0/24.

RS232 Control

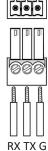
The RS232 connection on the matrix is 3 pin phoenix. See below for RS232 configuration.

- 9600 baud
- 8 Data Bits
- 1 Stop Bit
- Parity = none

Connecting to System Controller

DL-PSU8 RS232 PORT





TX RX G

Technical Specifications

Input/Output Connections				
Inputs	Two (2) IEC 320 C13/C14 Male			
Input Voltage	100~240VAC 50~60Hz			
Outputs	Eight (8) 2-Pin terminal block			
Output Voltage	5V, 12V, 18V, 24V or 48V; selectable.			
Maximum output power consumption of	5V:12W			
signal channel	12/18/24/48V:15W			
Control				
Ethernet	100BaseT			
RS232 Baud Rate	9600bps			
Chassis and Environmental				
Enclosure	Painted Aluminum			
Dimensions (H x W x D)	44mm x 437mm x 357mm / 1.7" x 17.2" x 14"			
Shipping Weight	5.2Kg / 11.5lb			
Operating Temperature	0° to +50° C (+32° to +122° F)			
Operating Humidity	10% to 90%, Non-condensing			
Storage Temperature	-20° to +70° C (-4° to +140° F)			
Storage Humidity	10% to 90%, Non-condensing			
Power, ESD, and Regulatory				
Power Supply	100V-240VAC / 50-60 Hz			
Power Consumption	178W (Max.)			
Total DC Output Current	19.2A			
Total DC Output Power	120W (Fully Loaded)			
ESD Protection	8kV air, 4kV contact			
Product Regulatory	FCC, CE, RoHS, UL			
Other				
Standard Warranty	5 years			
Included Accessories	(1) Quick Install Guide			
	(8) DC Power Cables (2-pin Terminal Block to DC)			
	(1) RS232 Cable (DB9 to 3-pin Terminal Block)			
	(2 each) US, UK, EU and AU Power Adapters			
	(2) Rack Mounting Brackets			
	(4) Plastic Cushions			



Thank you for your purchase.

For Technical Support please call our toll free number at 800-530-8998 or email us at supportlibav@libav.com

www.libav.com

Digitalinx is a brand of:



11675 Ridgeline Drive Colorado Springs, Colorado 80921 USA

Phone: 719-260-0061 Fax: 719-260-0075 Toll-Free: 800-530-8998